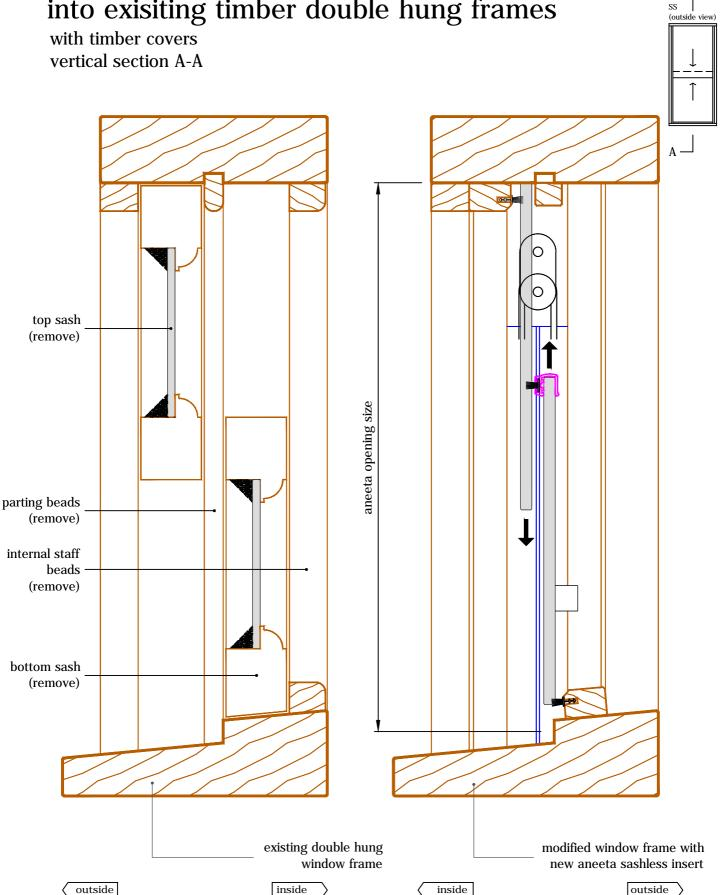
Jun 2013

### RETROFIT PRODUCT



retrofitting of a 2 pane 6mm sashless vertical slider into exisiting timber double hung frames  $\frac{A}{\text{constable}}$ 



Jun 2013

## RETROFIT PRODUCT



# retrofitting of a 2 pane 6mm sashless vertical slider into exisiting timber double hung frames

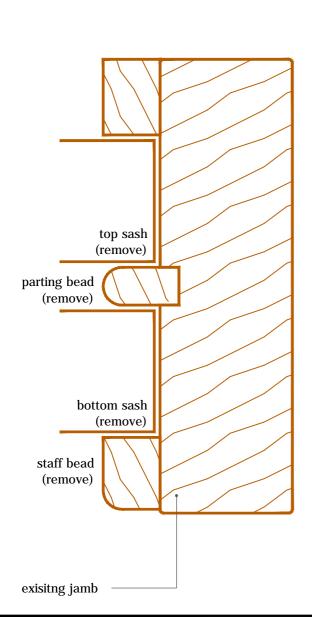
#### with timber covers horizontal section B-B

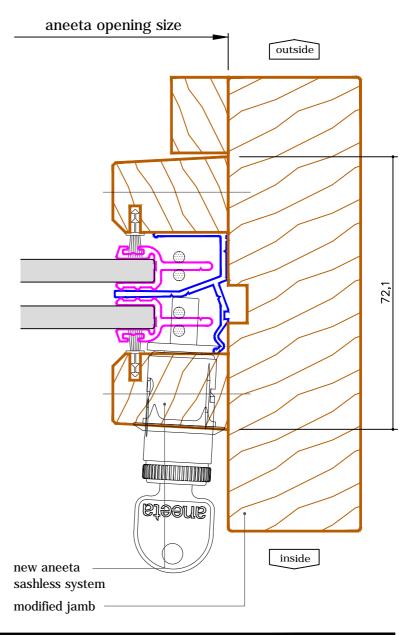
aneeta sashless inserts can be easily retro-fitted to a variety of exisitng window frames, such as removing fixed glazing or older style opening sashes and having aneeta install the sashless system into the existing frames.



Below shows a 6mm aneeta sashless retrofit into a existing timber double hung frame. Other aneeta sashless systems can be installed such as horizontal sliders, 10mm versions (extra security, acoustic perfromance) or double glazed systems (thermal performance).

glass width = opening - 40mm





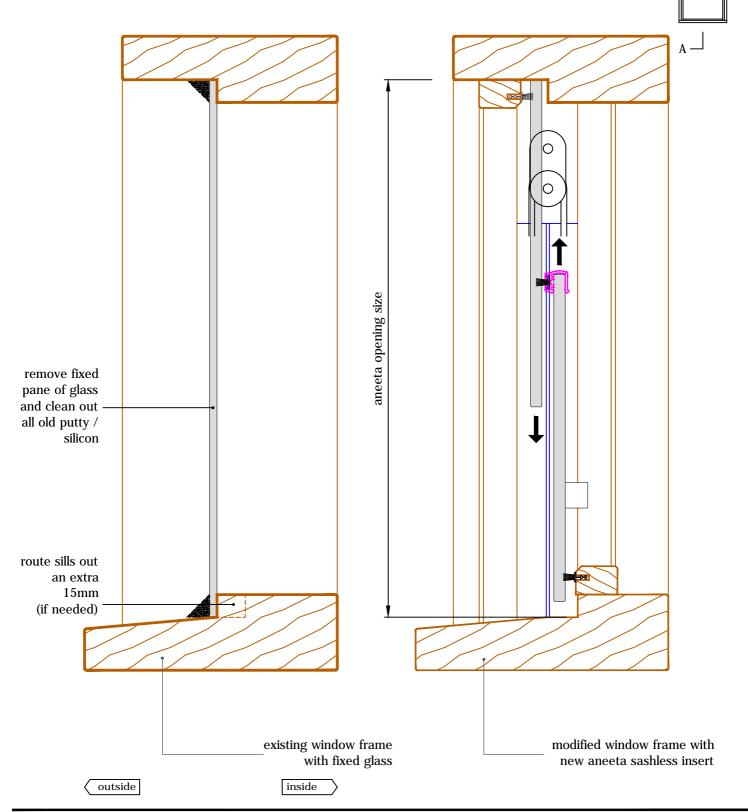
Jun 2013

## RETROFIT PRODUCT



# retrofitting of a 2 pane 6mm sashless vertical slider into exisiting timber frames with fixed glass

with timber covers vertical section A-A



Jun 2013

### RETROFIT PRODUCT



# retrofitting of a 2 pane 6mm sashless vertical slider into exisiting timber frames with fixed glass

### with timber covers horizontal section B-B

aneeta sashless inserts can be easily retro-fitted to a variety of exisitng window frames, such as removing fixed glazing or older style opening sashes and having aneeta install the sashless system into the existing frames.

This is ideal as complete removal and replacement of the whole window frame can be avoided.

Below shows a 6mm aneeta sashless retrofit into a existing timber frame with fixed glass. Other aneeta sashless systems can be installed such as horizontal sliders, 10mm versions (extra security, acoustic perfromance) or double glazed systems (thermal performance).

